

Welcome



Successful Listening and Speaking

A practical approach to teaching the skills of listening and speaking in the Primary classroom







- 1. Recent developments
- 2. Seminar
- 3. Catalogue

LANG Pearson Longman LANG Longman









- what exactly children listen to
- practical activities
- sound methodology for listening
- ways to create REAL communication
- * effective speaking activities
- * setting up speaking activities
- **Songs**













Why the listening and speaking skills?



- Initial exposure to <u>L1</u> is listening, then the spoken form
- We can replicate this natural 'way' in the classroom to teach a second language
- So the logical order of skills is: listening, speaking, reading, writing



What do young learners listen to?



- They listen to the t_____
- They listen to ca ____ and

V

- They listen to ins____ when they do arts and cr____
- They listen to ea ____ ot ___



What do young learners listen to?



- The teacher: classroom management, giving instructions, providing models of language, praising
- Cassettes and videos: songs, chants, dialogues, stories, cultural information
- Instructions in arts and craft: following instructions when making things, colour/drawing dictations
- Each other: asking and answering questions, group surveys, class polls, quizzes and questionnaires





YOU

THE TEACHER ARE THE MOST IMPORTANT LISTENING TOOL







STARTING THE LESSON

FINISHING THE LESSON

EVERYDAY SITUATIONS

e.g. How are you today?

PRAISE

SIMPLE INSTRUCTIONS







STARTING THE LESSON Ok, it's time for English! Are you ready for English?

FINISHING THE LESSON
That's all for today.
Ok it's break time/home time now
Put your books away

EVERYDAY SITUATIONS
How are you?
What's the time?
What's the date?



A WRITTEN RECORD OF PHRASES



PRAISE
That's right! Good boy/girl
Very good
Excellent
Well done! That's great!

SIMPLE INSTRUCTIONS
Stop!
Stand up, please!
Come here, please!
Listen!
Quiet, please!

Go to your desks please!
Sit down, please!
Copy this word, please!
Look at me, please!
Open/close your books, please!





- Introduce throughout the year
- Back up with facial expressions
- Back up with gestures
- Do TPR / 'Simon says' to help children remember phrases







Only opportunity / contact

Every opportunity
Every skill


























ENGLISHROUNDABOUT





Hooray, hooray, hooray. I'm at school today.





Stand up, sit down and open my book.

Stand up, sit down and open my book.

Stand up, sit down and open my book.

Hooray

Come here, go there and close the door.
Come here, go there and close the door.
Come here, go there and close the door.
Hooray